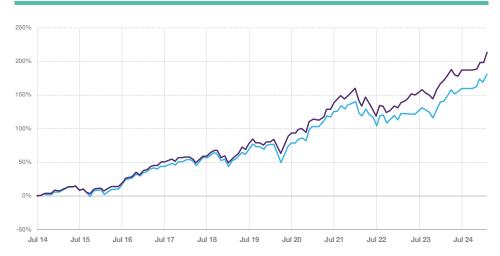
## **IFSL Church House** *Esk Global Equity Fund*



## February 2025

## Performance v. Comparator Benchmarks



Source: FE Analytics. Total Return Bid-Bid line chart (from 30 June 2014 to 31 January 2025) from UK IA universe. The IA Global Sector TR has been chosen as a comparator benchmark to give an indication of the fund's performance relative to similar funds in the global equity sector.

■ IFSL Church House Esk Global Equity B Inc TR in GB

Sector: IA Global TR in GB

## Performance Summary (%)

|  | 3m   | 1yr   | 3yr   | 5yr   |
|--|------|-------|-------|-------|
| IFSL Church House Esk Global Equity B Inc TR in GB | 9.18 | 16.06 | 31.8  | 72.65 |
| Sector: IA Global TR in GB                         | 7.46 | 17.75 | 27.62 | 60.28 |

Source: FE Analytics. Total Return (net of fees) Bid-Bid month end (31 January 2025) performance table from UK Investment Association universe.

## Calendar Year Total Returns (%)

|                              | YTD  | 2024  | 2023  | 2022   | 2021  |
|------------------------------|------|-------|-------|--------|-------|
| IFSL Church House Esk Global |      |       |       |        |       |
| Equity B Inc TR              | 5.59 | 12.38 | 16.05 | -11.36 | 21.43 |

Source: FE Analytics. Total Return Bid-Bid discrete calendar performance table, of IFSL Church House Esk Global Equity Fund (B Inc) from UK Investment Association universe.

#### Top Ten Holdings (%)

| Alphabet     | 5.7% | Apple       | 3.6% |
|--------------|------|-------------|------|
| Amazon       | 4.5% | Oracle      | 3.5% |
| Microsoft    | 4.5% | Relx        | 3.4% |
| Mastercard   | 4.2% | Investor AB | 2.9% |
| Stryker Corp | 3.7% | Hermes      | 2.9% |

38.8% of Portfolio Total Number of Holdings: 43 The Authorised Fund Manager of the Fund is: Investment Fund Services Limited

### **Fund Managers**





James Mahon

Rory Campbell -Lamerton

## **Objective and Policy**

Long-term capital growth from an actively managed portfolio of international equities. The focus of the Fund is on larger capitalisation companies (market capitalisation in excess of \$5 billion) listed on recognised exchanges in developed markets. No specific geographic limitations are imposed, but a 15% maximum is applied to UK companies.

## **Key Information**

| A Share Class    | Management Fee 1.25%<br>*OCF 1.30%  |
|------------------|-------------------------------------|
| SEDOL Code       | Inc: 0506832                        |
| (A Shares)       | Acc: BNFX4L3                        |
| ISIN Code        | Inc: GB0005068324                   |
| (A Shares)       | Acc: GB00BNFX4L36                   |
| B Share Class    | Management Fee 0.875%<br>*OCF 0.92% |
| SEDOL Code       | Inc: BNBNRG3                        |
| (B Shares)       | Acc: BNBNRH4                        |
| ISIN Code        | Inc: GB00BNBNRG34                   |
| (B Shares)       | Acc: GB00BNBNRH41                   |
| Bid Price        | 513.7p (B Inc)                      |
| Sector           | Global                              |
| Trust Type       | Authorised Unit Trust/<br>UCITS     |
| Launch Date      | November 1996                       |
| Dividend Payment | May & November                      |
| Yield            | 0.53% (B Inc)                       |
| Fund Value       | £79.5m                              |
|                  |                                     |

All prices and data in the factsheet are as at 31 January 2025. All fund performance data is based on the B Inc shares and shown after the deduction of fees and charges. Yield data refers to the past 12 months and is based on a bid-basis. Ongoing Charges Figure (OCF) based on estimates as at 30/09/2024.

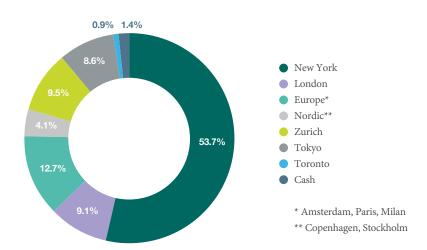
\*Following guidance from The Investment Association on 30/11/2023, OCF now excludes charges incurred by closed ended vehicles, e.g. investment trusts & REITs

## **IFSL Church House** *Esk Global Equity Fund*



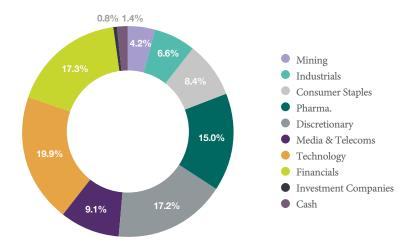
## February 2025

## Disposition



Source: Church House

## **Sector Allocations**



Source: Church House

# For more information about this fund please contact us:

#### Sam Liddle

#### **Sales Director**

- T 0207 534 9879
- E s.liddle@church-house.co.uk

#### **London Office**

- 49 Grosvenor Street, Mayfair, London W1K 3HP, United Kingdom
- T 0207 534 9870
- E enquiries@church-house.co.uk

#### **Dorset Office**

York House, 6 Coldharbour Sherborne, DT9 4JW, United Kingdom

- T 01935 382 620
- $\mathbb E$  enquiries@church-house.co.uk

#### Investment Risk

Please note that the value of an investment in this fund and the income from it may go down as well as up and you may not get back your original investment. You should also be aware that past performance may not be a reliable guide to future performance.

#### Important Information

This is a financial promotion for Professional Clients and/ or distributors only. This is not intended as investment advice. You should read the Prospectus and the Key Investor Information Document (KIID for each fund in which you want to invest. The Prospectus and KIID can be found at www.ch-investments.co.uk. All information prepared within has been prepared by Church House Investments Limited, York House, Sherborne, DT9 4JW. Authorised and regulated by the Financial Conduct Authority. This document should not be published in hard copy, electronic form, via the web or in any other medium accessible to the public unless authorised by Church House Investments to do so. No warranty is given as to the accuracy or completeness of this information and no liability is accepted for errors or omissions in such information. This document may not be used for the purpose of an offer or solicitation in any jurisdiction or in any circumstances in which such an offer or solicitation is unlawful or unauthorised. To help us continually improve our service, and in the interest of security, we may monitor and/or record your telephone calls with us.